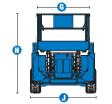
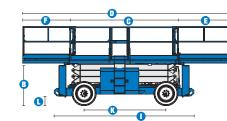
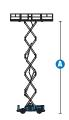
SELF-PROPELLED SCISSOR LIFTS GS[™]-3390 RT, GS[™]-4390 RT & GS[™]-5390 RT



Specifications







MODELS	GS™-3390 RT		GS™-4	GS™-4390 RT		5390 RT
MEASUREMENTS	Metric	US	Metric	US	Metric	US
Working height maximum*	12.06 m	39 ft	15.11 m	49 ft	18.15 m	59 ft
A Platform height maximum	10.06 m	33 ft	13.11 m	43 ft	16.15 m	53 ft
B Platform height - stowed**	1.55 m	5 ft 1 in	1.80 m	5 ft 11 in	2.02 m	6 ft 7.5 in
C Platform length outside:	3.98 m	13 ft 5 in	3.98 m	13 ft 5 in	3.98 m	13 ft 5 in
extended single deck	5.34 m	17 ft 6.25 in	5.34 m	17 ft 6.25 in	5.34 m	17 ft 6.25 in
extended dual deck	6.57 m	21 ft 6.5 in	6.57 m	21 ft 6.5 in	6.57 m	21 ft 6.5 in
extended super deck	7.38 m	24 ft 2.5 in	7.38 m	24 ft 2.5 in	7.38 m	24 ft 2.5 in
Slide-out platform extension deck - front	1.52 m	5 ft	1.52 m	5 ft	1.52 m	5 ft
Slide-out platform extension deck - rear	1.22 m	4 ft	1.22 m	4 ft	1.22 m	4 ft
C Platform width - outside	1.83 m	6 ft	1.83 m	6 ft	1.83 m	6 ft
🕕 Height - stowed	2.71 m	8 ft 10.5 in	2.93 m	9 ft 7.5 in	3.15 m	10 ft 4 in
rails lowered	2.03 m	6 ft 7.75 in	2.25 m	7 ft 4.75 in	2.47 m	8 ft 1.25 in
Length - stowed: single deck	3.94 m	12 ft 11.25 in	3.94 m	12 ft 11.25 in		
dual deck	3.98 m	13 ft .5 in	3.98 m	13 ft .5 in		
super deck	4.81 m	15 ft 9.5 in	4.81 m	15 ft 9.5 in		
with outriggers	4.88 m	16 ft	4.88 m	16 ft	4.88 m	16 ft
Length - extended: single deck	5.40 m	17 ft 8.5 in	5.40 m	17 ft 8.5 in	5.40 m	17 ft 8.5 in
dual deck	6.57 m	21 ft 6.5 in	6.57 m	21 ft 6.5 in	6.57 m	21 ft 6.5 in
super deck	7.38 m	24 ft 2.5 in	7.38 m	24 ft 2.5 in	7.38 m	24 ft 2.5 in
J Width - standard tyres	2.29 m	7 ft 6 in	2.29 m	7 ft 6 in	2.29 m	7 ft 6 in
high flotation tyres	2.57 m	8 ft 5 in	2.57 m	8 ft 5 in	2.57 m	8 ft 5 in
🕻 Wheelbase	2.84 m	9 ft 4 in	2.84 m	9 ft 4 in	2.84 m	9 ft 4 in
Ground clearance - centre	36 cm	1 ft 2 in	36 cm	1 ft 2 in	36 cm	1 ft 2 in

PRODUCTIVITY

7	7	7	7	4	4
1,134 kg	2,500 lbs	680 kg	1,500 lbs	680 kg	1,500 lbs
Full I	neight	Full	height	9.14 m	30 ft
8.0 km/h	5.0 mph	8.0 km/h	5.0 mph	8.0 km/h	5.0 mph
1.1 km/h	0.7 mph	1.1 km/h	0.7 mph	1.1 km/h	0.7 mph
50%	50%	50%	50%	40%	40%
7º (front to back) / 12º (side to side)		7º (front to back) / 12º (side to side)		7° (front to back) / 12° (side to side)	
2.16 m	7 ft 1 in	2.16 m	7 ft 1 in	2.16 m	7 ft 1 in
5.33 m	17 ft 6 in	5.33 m	17 ft 6 in	5.33 m	17 ft 6 in
proportional	proportional	proportional	proportional	proportional	proportional
45 / 29 sec	45 / 29 sec	45 / 39 sec	45 / 39 sec	55 / 49 sec	55 / 49 sec
30 x 84 cm	12 x 33 in	30 x 84 cm	12 x 33 in	30 x 84 cm	12 x 33 in
	Full I 8.0 km/h 1.1 km/h 50% 7º (front to back) 2.16 m 5.33 m proportional 45 / 29 sec	Full height 8.0 km/h 5.0 mph 1.1 km/h 0.7 mph 50% 50% 7° (front to back) / 12° (side to side) 2.16 m 7 ft 1 in 5.33 m 17 ft 6 in proportional proportional 45 / 29 sec 45 / 29 sec	Full height Full 8.0 km/h 5.0 mph 8.0 km/h 1.1 km/h 0.7 mph 1.1 km/h 50% 50% 50% 7° (front to back) / 12° (side to side) 7° (front to back) 2.16 m 5.33 m 17 ft 6 in 5.33 m proportional proportional proportional 45 / 29 sec 45 / 39 sec	Full height Full height 8.0 km/h 5.0 mph 8.0 km/h 5.0 mph 1.1 km/h 0.7 mph 1.1 km/h 0.7 mph 50% 50% 50% 50% 7º (front to back) / 12º (side to side) 7° (front to back) / 12º (side to side) 2.16 m 7 ft 1 in 5.33 m 17 ft 6 in 5.33 m 17 ft 6 in 5.33 m 17 ft 6 in proportional proportional proportional proportional 45 / 29 sec 45 / 29 sec 45 / 39 sec	1,134 kg 2,500 lbs 680 kg 1,500 lbs 680 kg Full height Full height 9.14 m 8.0 km/h 5.0 mph 8.0 km/h 5.0 mph 1.1 km/h 0.7 mph 1.1 km/h 0.7 mph 1.1 km/h 0.7 mph 1.1 km/h 0.7 mph 50% 50% 50% 40% 7º (front to back) / 12º (side to side) 7º (front to back) / 12º (side to side) 7º (front to back) / 12º (side to side) 2.16 m 7 ft 1 in 2.16 m 7 ft 1 in 2.16 m 5.33 m 17 ft 6 in 5.33 m 17 ft 6 in 5.33 m proportional proportional proportional proportional 45 / 29 sec 45 / 29 sec 45 / 39 sec 55 / 49 sec

POWER						
Power source	Deutz dies	sel D2011L03i 49 hp	(36 kW), air cooled / F	ord DSG-423 4 cylind	er petrol/LPG 75 hp	(56 kW)
Fuel tank capacity	113.6 L	30 gal	113.6 L	30 gal	113.6 L	30 gal
Hydraulic system capacity	113.6 L	30 gal	113.6 L	30 gal	113.6 L	30 gal

SOUND & VIBRATION LEVELS						
Sound pressure level (ground workstation)	88 dBA	88 dBA	88 dBA	88 dBA	88 dBA	88 dBA
Sound pressure level (platform workstation)	78 dBA	78 dBA	78 dBA	78 dBA	78 dBA	78 dBA
Vibration	<2.5 m/s ²	<8 ft 2 in/s ²	<2.5 m/s ²	<8 ft 2 in/s ²	<2.5 m/s ²	<8 ft 2 in/s ²

WEIGHT****

CE base machine	5,557 kg	12,250 lbs	5,973 kg	13,167 lbs	7,639 kg	16,840 lbs			
The basic unit has the single extension deck, diesel motor, no outriggers (except standard on GS-5390RT), foam-filled or non-marking tyres,									
CE link quard and CE load sense									

guard and CE load sense. ī

Unit weight modifiers for options						
Outriggers*****	add 760 kg	1,675 lbs	add 779 kg	1,717 lbs		
Dual Extension decks	add 356 kg	784 lbs	add 356 kg	784 lbs	add 356 kg	784 lbs
Super decks	add 411 kg	906 lbs	add 411 kg	906 lbs	add 411 kg	906 lbs

STANDARDS COMPLIANCE

CE EN280, PB-10-611-03

* The metric equivalent of working height adds 2 m to platform height. U.S. adds 6 ft to platform height.

The metric equivalent of working neight adds 2 into platform neight. 0.5. adds 6 it to platform neight adds 2 into platform neight.
Based on RT tyres. Deduct 5.08 cm (2 in) non-marking tyres.
*** Gradeability applies to driving on slopes. See operator's manual for details regarding slope ratings.
**** Weight will vary depending on options and/or country standards
**** Standard on GS-5390RT and with super deck.

www.genielift.me



SELF-PROPELLED SCISSOR LIFTS GS[™]-3390 RT, GS[™]-4390 RT & GS[™]-5390 RT

Features

STANDARD FEATURES

MEASUREMENTS

GS™-3390 RT

- 12.06 m (39 ft) working height
- Up to 1,134 kg (2,500 lb) lift capacity

GS™-4390 RT

- 15.11 m (49 ft) working height
- Up to 680 kg (1,500 lb) lift capacity

GS™-5390 RT

- 18.15 m (59 ft) working height
- Up to 680 kg (1,500 lb) lift capacity

PRODUCTIVITY

- 3.94 x 1.83 m (12 ft 11.25 in x 6 ft) steel frame platform
- 1.52 m (5 ft) slide-out extension deck
- Replaceable aluminium deck
- Folding guardrails
- Proportional lift and drive
- Onboard diagnostic system
- AC power to platform
- Full-height swing gate
- Two self-closing gates
- 4x4
- Automatic levelling hydraulic outriggers (GS™-5390)
- Oscillating axle (GS[™]-3390)
- Positive traction control
- Four-wheel dynamic braking
- Slide-out engine tray
- Foam-filled rough terrain tyres
- Tilt level sensor with audible alarm
- Descent alarm
- Horn
- Hour meter
- Certified load sensor

POWER

- Deutz diesel 49 hp (36 kW)
- Ford petrol/LPG 75 hp (56 kW)
- Hydraulic oil cooler



OPTIONS & ACCESSORIES

PRODUCTIVITY

- Power to platform (plug, socket and ground fault interrupt earth leakage on request)
- Dual slide-out platform extension deck package 1.52 m (5 ft) front and 1.22 m
 - (4 ft) rear
- 7.38 m (24 ft 2.5 in) super deck extension package
- Automatic levelling hydraulic outriggers
- Oscillating axle
- · Lift capacity 800 kg
- Air line to platform
- Non-marking, foam filled, rough terrain tyres
- Dual flashing beacons
- Platform work lights*
- Motion alarm
- Biodegradable oil

POWER

- 3000 AC watt generator
- Diesel catalic scrubber muffler
- Engine heater
- LPG steel tank only, 33.5 lb (15 kg) capacity
- Soot filter
- Refinery kit (spark arrestor + electric Chalwyn valve)

*Available aftermarket only

Enquiries from Europe:

Tel: +31 165 519 361 Fax: +31 165 511 148 Email: AWP-InfoEurope@terex.com

Offices:

France

Tel: +33 (0)2 37 26 09 99 Fax: +33 (0)2 37 26 09 98

Germany

Tel: +49 (0)4221 491 810 Fax: +49 (0)4221 491 820

Spain

Tel: +34 93 572 50 90 Fax: +34 93 572 50 91

Scandinavia

Tel: +46 31 57 51 00 Fax: +46 31 57 51 04

The Netherlands

Tel: +31 165 519 361 Fax: +31 165 511 148

UK

The Maltings Wharf Road Grantham NG31 6BH UK Tel: +44 (0)1476 584333 Fax: +44 (0)1476 584334

Middle East

Tel: +971 4 399 0381 Fax: +971 4 399 0382 Email: AWP.Infome@terex.com

Russia & CIS countries

Tel: +7 495 660 32 30 Fax: +7 495 660 32 29 Email: info@terexrus.ru

Corporate Headquarters: United States

18340 NE 76th Street P.O. Box 97030 Redmond, WA USA 98073-9730 Tel: +1 425 881-1800 Fax: +1 425 883-3475

Distributed By:

Effective date: June, 2011. Product specifications and prices are subject to change without notice or obligation. The photographs and/or drawings in this document are for illustrative purposes only. Refer to the appropriate Operator's Manual for instructions on the proper use of this equipment. Failure to follow the appropriate Operator's Manual when using our equipment or to otherwise act irresponsibly may result in serious injury or death. The only warranty applicable to our equipment is the standard written warranty applicable to the particular product and sale and we make no other warranty, expressed or implied. Products and services listed may be trademarks, service marks or trade-names of Terex Corporation.